


# THE BIGGEST,

# SMALLEST FIREFIGHTER.

# **CEASEFIRE MINI**

AUTOMATIC MICRO-ENVIRONMENT FIRE SUPPRESSION







BEHIND EVERY FIRE ARE A FEW USUAL SUSPECTS.

Anyone who's ever been in a fire situation agrees: fire is the biggest foe. Mercilessly ruining everything in its path; be it expensive electronics, mementos or human life. But even the biggest of fires start small, and in an overwhelming majority of cases, experts can trace their origins to tiny enclosed areas, like an electrical cabinet with old wiring or a fuse box.

The only solution is to catch the fire in its nascent stage by guarding these enclosed areas, so that it doesn't stand a chance of becoming big. Although advanced suppression systems that can detect and kill the fire exist in the market, they are not designed to protect microenvironments like electrical appliances, MCB (Miniature Circuit Breaker) panels or enclosed machinery.

What you need is an ultra-small suppression system that's unobtrusive and can take on a fire the moment it starts.

# HELLO, MINI!

Introducing the Ceasefire Mini, the biggest, smallest suppression system in town; and proof that some of the best things do come in small packages.

The Mini is a state-of-the-art micro-environment suppression system designed by Ceasefire. The size of your palm, it sits snugly inside small enclosed spaces that are vulnerable to fire. When the temperature of the micro-environment exceeds a preset limit, the Mini swings into action and automatically extinguishes the fire.

Place it inside your server. Pop it in the fuse box. The Mini fits anywhere, and protects everywhere!

#### **EVOLVED TO PROTECT**

At Ceasefire, our products have evolved to take the fight to the fire. First, came simple home extinguishers. Then, complete flooding systems followed by advanced suppression systems. And now, the Mini, the smallest firefighter that takes on a fire the moments it starts.



Tested by **bsi.** 

### **Monitoring Capability**

Presence of a pressure port in Mini allows it to be connected to a pressure switch. This makes Mini monitorable in nature, so the user can always check the unit's readiness and can be alerted on its activation. The device's role is to convert a mechanical action into an electrical impulse for the third-party devices to read.





# TYPES OF **CEASEFIRE MINI**

Ceasefire has designed a Mini to protect practically every kind of micro-environment, including those that cannot be reached by humans.



#### Mini - Intuitive System

The Mini – Intuitive System is a direct suppression system which protects the micro-environment from inside. Place it inside or attach it to the inner wall of the micro-environment, and the Mini is ready to protect.



#### Mini - Adaptive System

The Mini – Adaptive System is an direct suppression system designed for those micro-environments which are too small to even accommodate a Mini, let alone other firefighting systems. In this case, the Mini container is installed outside, with its heat-sensitive glass bulb inside the micro-environment.

## COMPONENTS OF THE MINI



#### **Heat-sensitive Glass Bulb:**

The Mini's heat-sensitive glass bulb acts as the heat detector. In case the temperature inside the micro-environment rises beyond a preset level, the glass bulb breaks to activate the system. In the Intuitive System, the glass bulb is attached to the main container. While in the Adaptive System, it is attached to a stainless steel barrel which extends from the container.

Ceasefire has specifically designed glass bulbs depending on the temperature conditions of the micro-environment to be protected.

In low-temperature settings, like air-conditioned offices, hospitals, server rooms, etc., 57°C is the ideal temperature for electrical cabinets.



#### **Stainless Steel Container:**

The Mini's container is stainless steel that is corrosion resistant. Depending on the amount of extinuishing agent, there are five variants of the Mini container: 100g, 200g, 300g, 400g and 500g.



#### Stainless Steel Barrel:

The Adaptive System has an option of attaching a stainless steel barrel between the glass bulb and the container to extend the Mini deep into unreachable spots. When the glass bulb breaks, the extinguishing agent passes through the barrel and out of the broken glass bulb.

The barrel is available in three sizes: 100mm, 150mm and 200mm.



#### **Pressure Gauge:**

The Mini's state-of-the-art pressure gauge tells you that the extinguishing agent is under optimum pressure and the Mini is in top working condition.



#### Installation Mounts:

The Ceasefire Mini is attached to the wall of the micro-environment by means of mounts. These brackets make sure that Mini is not only securely mounted but also ensure no vibration.



#### **UL Listed Pressure Switch (optional):**

Presence of a pressure port in Mini allows it to be connected to a pressure switch. This makes Mini monitorable in nature, so the user can always check the unit's readiness and can be alerted on its activation. The device's role is to convert a mechanical action into an electrical impulse for the third-party devices to read.

# FEATURES AND BENEFITS OF CEASEFIRE MINI



#### Ease of Use:

Being automatic, the Mini requires no prompt to start firefighting.



#### Fits Anywhere:

The Mini can easily fit into the spots that are most prone to fire.



#### **Electronics-friendly:**

The Mini is filled with clean agent Fluoroketone (FK) that cause no damage to your electronics.



#### Maintenance-free:

The Mini comes with 5 year warranty and the assurance of no leakage.



#### **Easy to Install with 2 Mounts:**

The Busbar mounts make installation a breeze.



#### Self-actuation:

Since the Mini is self-actuated, it spots the fire and protects even when no one is around.



#### No Power Supply Required:

The Mini uses a mechanical release mechanism to start firefighting.



#### Works on All Classes of Fire:

The Mini can be used on any kind of fire, making it a truly versatile firefighter.



#### **Actuating temperature:**

Mini is programmed to activate at 57°C.



#### **Protects all Microenvironments:**

Available as an Intuitive or Adaptive System, the Mini protects everywhere.



#### **Heat-sensitive Glass Bulb:**

The Mini's glass bulb acts as a heat sensor that detects a rise in surrounding temperature.



#### **Monitorable Option:**

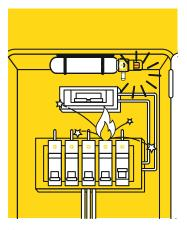
These automatic extinguishers can be connected with a pressure switch (optional) to become monitorable and integratable with third-party devices.



# TECHNOLOGY MEETS DESIGN IN THE HANDY CEASEFIRE MINI.

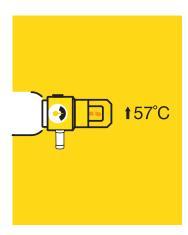
Built to protect micro-environments, the Ceasefire Mini automatically kicks into action in a fire situation.

## **INTUITIVE SYSTEM**



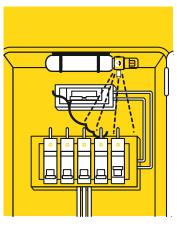
Stage 1:

A fire sparked by a short circuit causes the pressure inside the Mini's glass bulb to increase.



Stage 2:

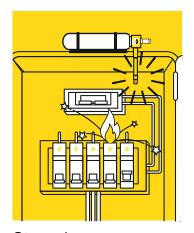
The very second the temperature rises beyond a point, the bulb breaks and activates the system.



Stage 3:

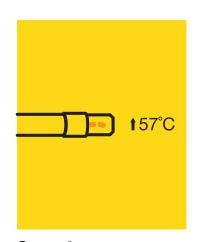
Instantly, the extinguishing agent is dispersed, killing the fire in its early stages.

## **ADAPTIVE SYSTEM**



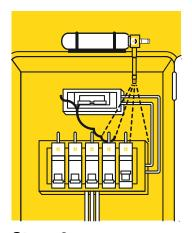
Stage 1:

A fire sparked by a short circuit causes the pressure inside the Mini's glass bulb to increase.



Stage 2:

The very second the temperature rises beyond a point, the bulb breaks and activates the system.



Stage 3:

Instantly, the extinguishing agent is dispersed, killing the fire in its early stages.



### The green Ceasefire Mini is available in Fluoroketone (FK).

Fluroketone is a clean agent and is not part of the F-Gas Regulations, therefore causes no collateral damage to your electronics or the Earth, making the Mini absolutely safe.

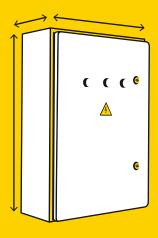




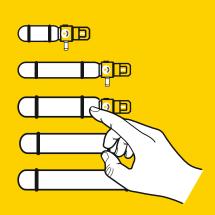
# MINI SUPPRESSION SYSTEM. **ZERO HASSLES.**

Fitting the Mini is as easy as 1-2-3. It's the only suppression system in the market which can be installed without any help or technical support.

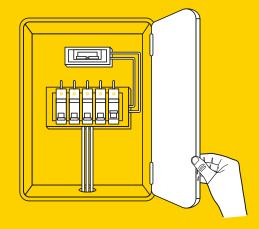
## **INSTALLING THE MINI - INTUITIVE SYSTEM**



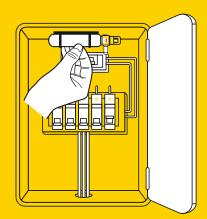
Step 1: Measure the approximate volume of the enclosure you want to protect.



Step 2: Choose the right variant of the Mini -Intuitive System.

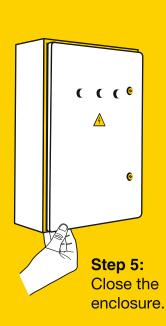


Step 3: Open your electrical cabinet, AHU or machinery.

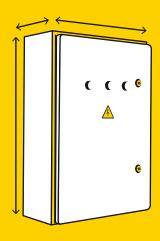


### Step 4:

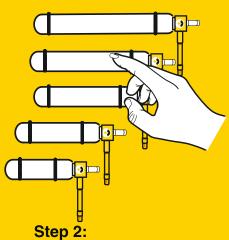
Place the Mini inside, vertically or horizontally. In case of large enclosures, you could screw its bracket to the wall inside and place the Mini on it.



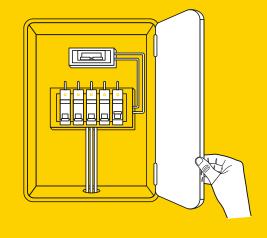
## **INSTALLING THE MINI - ADAPTIVE SYSTEM**



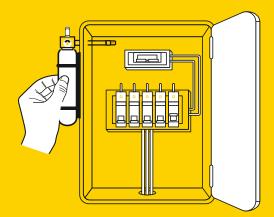
Step 1:
Measure the approximate volume of the enclosure you want to protect.



Choose the right variant of the Mini - Adaptive System.

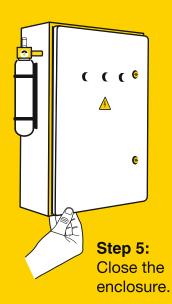


Step 3:
Drill a hole in the wall of your electrical cabinet.



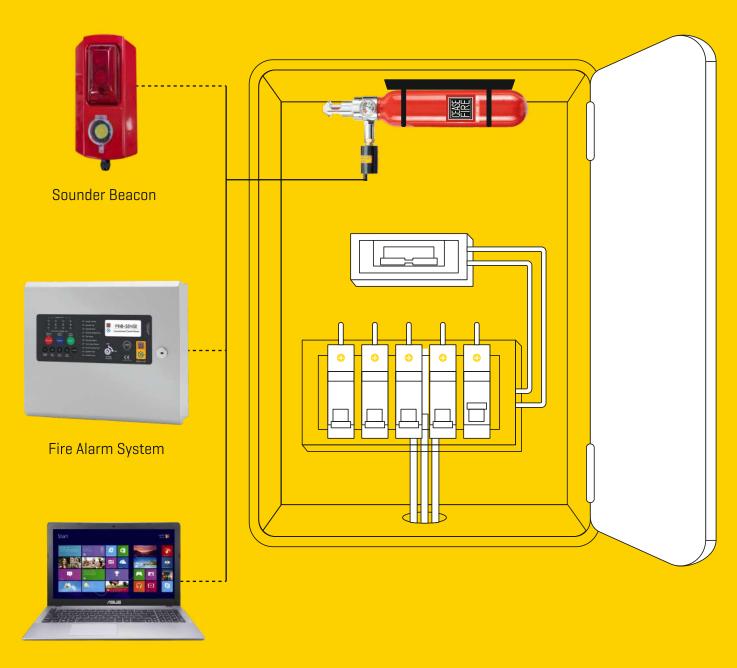
Step 4:

Place the Mini on the outside such that the barrel passes through the hole and the heat-sensing bulb is inside the cabinet.



# **THIRD PARTY INTEGRATION SCHEMES**

Pressure switch in Mini allows it to be monitorable by connecting Mini with third party devices such as Fire Alarm Systems, Stand alone Sounder Beacons or Building Management Systems. This integration makes Mini a smart and fully versatile fire solution for your premises.



Building Management System

<sup>\*</sup>The Above diagram is for representation purposes only.

# **APPLICATION AREAS**

The Mini is built to protect electrical cabinets of all kinds in homes, offices, factories, schools and hospitals.



#### Offices and Data Centres:

With several workstations and computers, some running round-the-clock, offices and data centres are at a high risk of fire. A Mini sitting unobtrusively inside the office's busy electrical cabinet can detect a fire and extinguish it before it destroys your workplace and data. Besides, being powered by clean agent gas, it doesn't cause any discomfort and lets your staff continue working.



#### Homes:

Electrical cabinets and MCBs (Miniature Circuit Breakers) are blind spots in most houses, as the only time you look at them is when there is no power or when a switch trips. The Mini is built precisely for such an environment. Place it inside the cabinet and forget about it. Whether it's a short circuit or overheating, the Mini will take care of it.



#### **Factories:**

Old wiring. Irregular maintenance. A huge consumption of electricity. Electrical cabinets in factories are hotspots of fire, literally. Our tech team will help you determine how many Minis are required to protect the electrical cabinet in your factory so you can stop a fire before it ruins your business.



#### **Schools:**

Schools also consume a humungous amount of power, making their electrical cabinets high risk areas. Add to that the responsibility of managing thousands of students and suddenly, it has all the

makings of a major mishap. This is why auto detection of fires is important. And nothing does it better than Minis placed in the electrical cabinets.

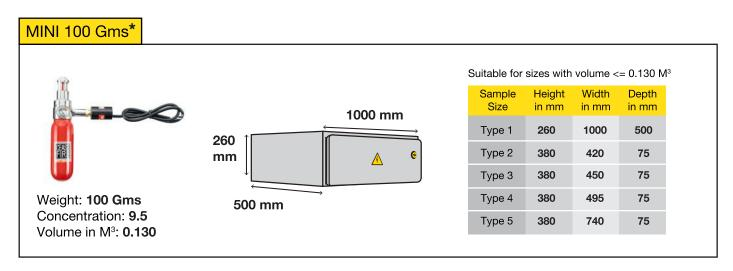


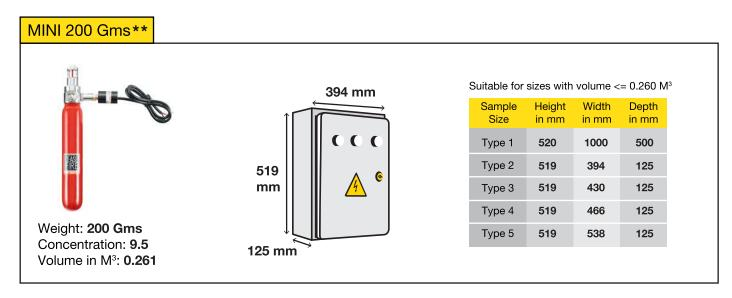
#### **Hospitals:**

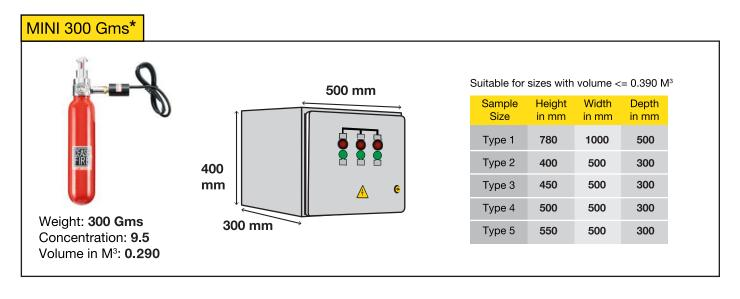
At any point of time, hundreds of patients undergo treatment in a hospital. There are complex scanning machines and labs to test these patients. Put together, all this leads to large power consumption. Minis cut the panic involved in a fire situation by automatically killing fires in the hospital's electrical cabinets.

# WHICH MINI VARIANT SHOULD YOU CHOOSE?

If there is a micro-environment in need of protection, you can be sure there is a Mini for it. Depending on the volume of the space you're protecting, Ceasefire has designed 5 variants of the Mini. Here's how you can find the one most suited to your requirements.

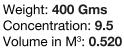






#### MINI 400 Gms\*\*








Suitable for sizes with volume <= 0.520 M				
Sample Size	Height in mm	Width in mm	Depth in mm	
Type 1	380	495	75	
Type 2	519	466	125	
Type 3	500	500	300	
Type 4	700	500	300	
Type 5	1250	500	300	

#### MINI 500 Gms\*



Suitable for sizes with volume  $<= 0.650 \, M^{\scriptscriptstyle 3}$ 

Sample Size	Height in mm	Width in mm	Depth in mm
Type 1	1560	1000	500
Type 2	1000	500	300
Type 3	1200	500	300
Type 4	1250	500	300
Type 5	1300	500	300

- \*Readily available in stock.
- \*\*Available on order.

Scan the QR code to know more about the product



## SOUNDER BEACON (OPTIONAL)

## Unwavering Vigilance, Seamless Integration

The optional Sounder Beacon for Mini is a smart upgrade that is thoughtfully designed to convert Mini into a completely independent fire solution. Built for swift emergency response, this sophisticated

device combines a bright strobe light with a powerful audible alarm, providing clear and unmistakable alerts, every time Mini is activated in a fire scenario, ensuring your microenvironments are always safeguarded.







## **Technical Specifications:**

- 9V PP3 Battery powdered.
- 110DB Standalone combined Sounder Beacon, Red LED.
- 1x Input for Normally Closed Pressure Switch (open contacts while installed on product).
- External Push To Test (PTT) Momantary Switch Button.
- Security Cover over PTT Switch.
- Standby time 24 Months.
- Constant Run time 48 Hours.
- Red ABS Plastic Body Construction.
- IP55 Water Ingress Rated.
- Weight 750g.
- Length 290mm.
- Width 165mm.
- Depth 110mm.
- Battery Included.

## **Ceasefire Industries UK Limited**

Registered Office: Halfords Lane, Smethwick, Birmingham,

B66 1BU

Tel: 0-113-868-6666 / 0-126-891-9999



Scan the QR code to visit our website

Website: www.ceasefire.co.uk

Follow us on:











Please check the product specifications at the time of placing your order. Specifications can change without notice due to our continuous R&D and product improvisation initiatives.